# Advanced Technology Plug Fan COOLING TOWERS

# ATP

## Innovative, Evaporative, Plug Fan Technology





Patent pending

# Advanced Technology Plug Fan COOLING TOWERS

### Plug Fan Technology

The new ATP cooling tower, thanks to the high-efficiency, backwardcurved radial fan technology, reduces energy consumption, has low sound emissions and is suitable for a variety of layouts.

### **High Energy Efficiency**

Up to 15% higher capacity than the comparable forced draft centrifugal fan cooling towers.

Higher thermal efficiency (kWth / kWel) than comparable centrifugal fan cooling towers – comparable with axial fan open cooling towers.

	Centrifugal (18.5 kW)	ATP (19.0 kW)
Nominal Thermal Capacity	768-920 kW	850-1350 kW

### Sound: ATP vs AT vs LSTE

	АТР	Axial AT	Centrifugal LSTE	
Installed power	19 kW	18.5 kW	37 kW	
dB(A) 1.5 m (side)	79 dB(A)	81 dB(A)	80 dB(A)	

### The EVAPCO Performance Guarantee

Every Advanced Technology product is rigorously tested for thermal performance by EVAPCO.

Prior to launch of the full product line, independent third party testing will guarantee the performance to get the job done.








### High-efficiency, backward-curved radial fan technology compliant with the ErP Ecodesign Fan Directive EU 327/2011

• Full redundancy with multiple fans per cell

### **Pressurized Water Distribution System**

Non-corrosive PVC construction



### **Clean Sloped Basin Design**

- Designed to completely drain the cold water basin
- Helps prevent buildup of sediment and biological film
- Eliminates standing water after drain down

### WST Air Inlet Louvers

(Water and Sight Tight)

- Easily removable for access
- Framed in same material as tower basin
- Improved design to keep sunlight out and preventing biological growth
- Keeps water in while keeping dirt and debris out

US Patent No. 7,927,196



Patent pending

# Layouts & Installations

### ATP is ideal for countless layouts

- Single or double air inlet configuration options
- The modular design, allows for installation in various configurations



### And in addition ...

- ATP units are suitable for installation with external static pressure
- Sound abatement packages are available to further reduce sound emissions including:
  - Discharge Sound Attenuator
  - Water Silencers
- Premium material (AISI 304 / AISI 316) is available as an option



Patent pending

## **Equipment Layout Guidelines**

Double Air Inlet Models

### **Unit Layout**

Since evaporative cooling equipment requires large quantities of air, adequate spacing around the unit must be provided for it to perform properly. An equally important consideration when laying out the equipment is to locate the unit so that recirculation is minimized. The top of the cooling tower must be equal to or higher than any adjacent walls, buildings or other structures. When the top of the unit is lower than the surrounding structures recirculation can be a major problem.

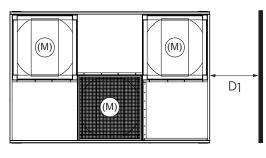


Figure 1

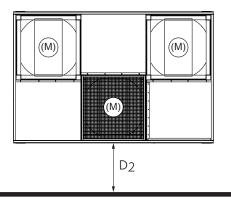


Figure 2

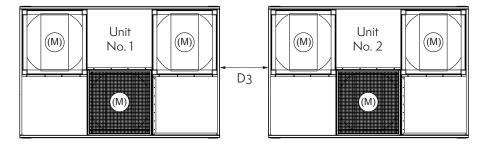


Figure 3

Box Size	Minimum Dimension (mm)*						
	D <sub>1</sub> - (Fig. 1)	D <sub>2</sub> - (Fig. 2)	D <sub>3</sub> -	(Fig. 3)			
8 x 12	All Units	All Units	Towers	Condensers/Coolers			
	3′ (0.9 m)	3′ (0.9 m)	3′ (0.9 m)	3′ (0.9 m)			

# Equipment Layout Guidelines Double Air Inlet Models

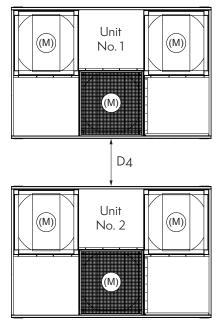
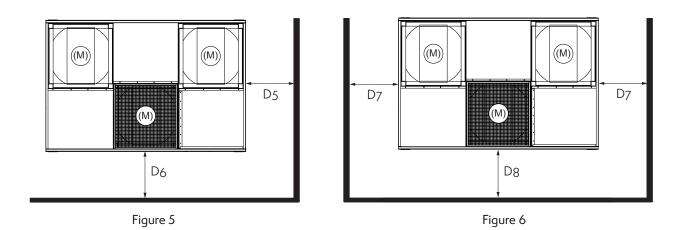
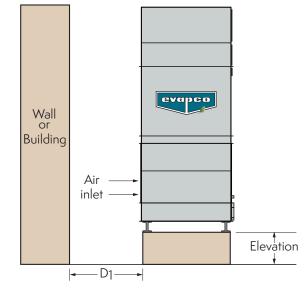


Figure 4

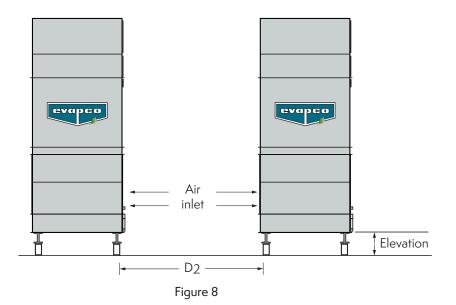


	Minimum Dimension (mm)*								
Box Size	D <sub>4</sub> - (Fig. 4)	D <sub>5</sub> - (Fig. 5) D <sub>6</sub> - (Fig. 5)		D <sub>7</sub> - (Fig. 6)	D <sub>8</sub> - (Fig. 6)				
8 x 12	All Units	All Units	All Units	All Units	All Units				
	6′ (1.8 m)	3′ (0.9 m)	3′ (0.9 m)	3′ (0.9 m)	3′ (0.9 m)				

# Equipment Layout Guidelines Single Air Inlet Models

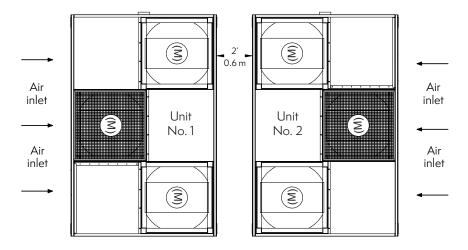






Box Size 8 x 12	Minimum Dimension (mm)*								
	D <sub>1</sub> - Air Inlet to Wall - (Fig. 7)				D <sub>2</sub> - Air Inlet to Air Inlet - (Fig. 8)				
	0' (0 m) Elevation	2' (0.6 m) Elevation	4' (1.2 m) Elevation	> 4′ (1.2 m) Elevation	0' (0 m) Elevation	2' (0.6 m) Elevation	4' (1.2 m) Elevation	> 4' (1.2 m) Elevation	
	7′ (2.1 m)	6.5′ (1.9 m)	6′ (1.8 m)	6′ (1.8 m)	14' (4.2 m)	13′ (3.9 m)	12′ (3.6 m)	10′ (3 m)	

# Equipment Layout Guidelines Single Air Inlet Models





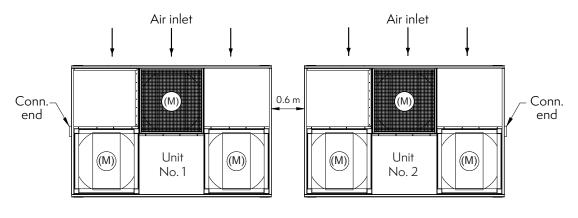
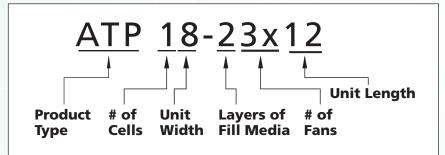


Figure 10

	Minimum Dimension (mm)*					
Box Size	Back-to Back Spacing - (Fig. 9)	End- to- End - (Fig. 10)				
8 x 12	Blocked Side	Non-Connection End				
	2′ (0.6 m)	2′ (0.6 m)				

# Advanced Technology Plug Fan COOLING TOWERS

## Nomenclature



### Product Type

ATP - Indicates an Advanced Technology Plug fan tower.

### # of Cells

Determined by the number of inlet connections.

### Unit Width

The total width of the unit in feet.

### Layers of Fill Media

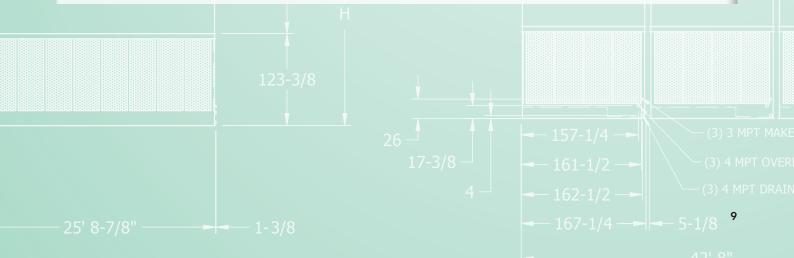
Determined by the number of 1 foot tall fill layers. Can be 2, 3 or 4.

### # of Fans

Determined by the number in front of the "X". Can be 2 or 3.

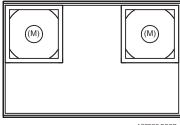
### Unit Length

The total length of the unit in feet.

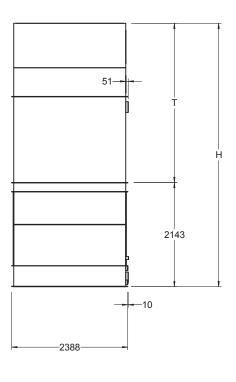


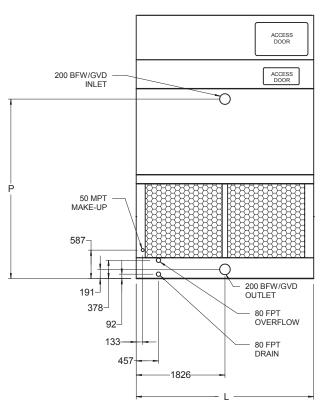
# Models: ATP 18-22x12 to ATP 18-42x12

# Engineerig Data and Dimensions



ACCESS DOOR

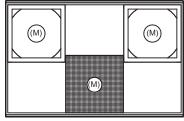




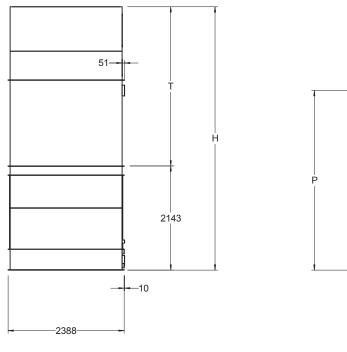
		Weights (kg)		Fan Air Flow	Dimensions (mm)				
Model No.	Shipping	Operating	Heaviest Section	Motor (kW)	(m³/s)	Н	Т	Р	L
ATP 18-22x12	2800	4330	Pan 1015	(2) 6.34	27.4	4810	2667	3086	3651
ATP 18-32x12	2960	4495	Pan 1015	(2) 6.34	26.9	5115	2972	3391	3651
ATP 18-42x12	3060	4595	Casing 1045	(2) 6.34	26.5	5420	3277	3696	3651

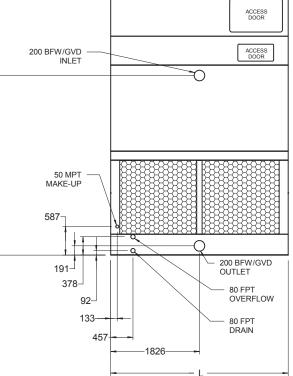
## Models: ATP 18-23x12 to ATP 18-43x12

# Engineerig Data and Dimensions



ACCESS DOOR





		Weights (kg)		Fan Air Flow	Dimensions (mm)				
Model No.	Shipping	Operating	Heaviest Section	Motor (m <sup>3</sup> /s)	(m³/s)	Н	Т	Р	L
ATP 18-23x12	2965	4500	Fan 1170	(3) 6.34	31	4810	2667	3086	3651
ATP 18-33x12	3130	4665	Fan 1170	(3) 6.34	30.3	5115	2972	3391	3651
ATP 18-43x12	3230	4765	Fan 1170	(3) 6.34	29.8	5420	3277	3696	3651



### EVAPCO, Inc. — World Headquarters & Research / Development Center

P.O. Box 1300 • Westminster, MD 21158 USA 410.756.2600 • marketing@evapco.com • evapco.com

#### North America

EVAPCO, Inc. World Headquarters Westminster, MD USA 410.756.2600 marketing@evapco.com

EVAPCO East Taneytown, MD USA 410.756.2600 marketing@evapco.com

EVAPCO East Key Building Taneytown, MD USA 410.756.2600 marketing@evapco.com

EVAPCO Midwest Greenup, IL USA 217.923.3431 evapcomw@evapcomw.com

EVAPCO West Madera, CA USA 559.673.2207 contact@evapcowest.com

EVAPCO Iowa Lake View, IA USA 712.657.3223

EVAPCO Iowa Sales & Engineering Medford, MN USA 507.446.8005 evapcomn@evapcomn.com

EVAPCO Newton Newton, IL USA 618.783.3433 evapcomw@evapcomw.com Evapcold Manufacturing Greenup, IL USA 217.923.3431 evapcomw@evapcomw.com

EVAPCO Dry Cooling, Inc. Bridgewater, NJ USA 908.379.2665 info@evapcodc.com

EVAPCO Dry Cooling, Inc. Littleton, CO USA 908.379.2665 info@evapcodc.com Spare Parts: 908.895.3236 Spare Parts: spares@evapcodc.com

EVAPCO Power México S. de R.L. de C.V. Mexico City, Mexico (52) 55.8421.9260 info@evapcodc.com

Refrigeration Vessels & Systems Corporation A wholly owned subsidiary of EVAPCO, Inc. Bryan, TX USA 979.778.0095 rvs@rvscorp.com

EvapTech, Inc. A wholly owned subsidiary of EVAPCO, Inc. Edwardsville, KS USA 913.322.5165 marketing@evaptech.com

Tower Components, Inc. A wholly owned subsidiary of EVAPCO, Inc. Ramseur, NC USA 336.824.2102 mail@towercomponentsinc.com

EVAPCO Alcoil, Inc. A wholly owned subsidiary of EVAPCO, Inc. York, PA USA 717.347.7500 info@evapco-alcoil.com

### Europe

EVAPCO Europe EMENA Headquarters Tongeren, Belgium (32) 12.39.50.29 evapco.europe@evapco.be

EVAPCO Europe BV Tongeren, Belgium (32) 12.39.50.29 evapco.europe@evapco.be

EVAPCO Europe, S.r.l. Milan, Italy (39) 02.939.9041 evapcoeurope@evapco.it

EVAPCO Europe, S.r.l. Sondrio, Italy

**EVAPCO Europe GmbH** Meerbusch, Germany (49) 2159.69560 info@evapco.de

EVAPCO Europe A/S Aabybro, Denmark (45) 9824.4999 info@evapco.dk

Evap Egypt Engineering Industries Co. A licensed manufacturer of EVAPCO, Inc. Nasr City, Cairo, Egypt (20) 10 054 32 198 p evapco@tiba-group.com

EVAPCO Middle East DMCC Dubai, United Arab Emirates (971) 56 991 6584 p info@evapco.ae

EVAPCO S.A. (Pty.) Ltd. A licensed manufacturer of EVAPCO, Inc. Isando, South Africa (27) 11.392.6630 evapco@evapco.co.za

#### Asia Pacific

EVAPCO Asia Pacific Headquarters Baoshan Industrial Zone Shanghai, P.R. China [86] 21.6687.7786 marketing@evapcochina.com

EVAPCO (Shanghai) Refrigeration Equip. Co., Ltd. Baoshan Industrial Zone, Shanghai, P.R. China (86) 21.6687.7786 marketing@evapcochina.com

EVAPCO (Beijing) Refrigeration Equip. Co., Ltd. Huairou District, Beijing, P.R. China (86) 10.6166.7238 marketing@evapcochina.com

EVAPCO Air Cooling Systems (Jiaxing) Comp., Ltd. Jiaxing, Zhejiang, China (86) 573.8311.9379 info@evapcochina.com

EVAPCO Australia (Pty.) Ltd. Riverstone, NSW, Australia (61) 02.9627.3322 sales@evapco.com.au

EvapTech Asia Pacific Sdn. Bhd A wholly owned subsidiary of EvapTech, Inc. Puchong, Selangor, Malaysia (60) 3.8070.7255 marketing-ap@evaptech.com

#### South America

EVAPCO Brasil Equipamentos Industriais Ltda. Indaiatuba, São Paulo, Brazil (55) 11.5681.2000 vendas@evapco.com.br

FanTR Technology Resources Itu, São Paulo, Brazil (55) 11.4025.1670 fantr@fantr.com



© 2023 EVAPCO Europe Bulletin ATP-E Metric 0923



Visit us at: www.evapco.eu / www.mrgoodtower.eu